

INTERNATIONAL JOURNAL OF ENGINEERING SCIENCES & RESEARCH TECHNOLOGY

Surface and Electrochemical Behaviour of Carbon Steel in Neutral aqueous Environment B. Balanaga Karthik^{1*}, P.Selvakumar² and C. Thangavelu³

*1 Department of Chemistry, SRR Engineering College, Chennai, TN, India
²Department of Chemistry, Chettinad College of Engineering and Technology, Karur, TN, India
³Department of Chemistry, Government Arts College for Woman, Nilakkottai, TN, India
E mail - karthik8210@gmail.com

Abstract

Corrosion inhibiton of Carbon Steel immersed in 60 ppm Cl⁻ has been investigated in presence and absence of Zn^{2+} ions. The Weight – loss method is used to find the Inhibition Efficiency of the inhibitors. The formulation consists of 50 ppm of DTPMP, 10 ppm of Sodium Molybdate (SM), 10 ppm Zn^{2+} and it gives the maximum IE of 90%. When inhibitors used alone that gives some IE. But their combination in particular proportion shows the maximum IE is otherwise called as Synergistic Effect. The Electrochemical impedance spectroscopy (EIS) indicates that the formation of protective film on the surface of metal. The Atomic Force Microscopy also confirms the formation of film by the way of increasing in smoothness of the surface of Carbon Steel.

Keywords: AFM, EIS spectra, DTPMP, Carbon Steel, Neutral Environment, Sodium Molybdate

Introduction

((Diethylenetriamine penta(methylene phosphonic acid (DTPMP) along with SM and Zn^{2+} system used as an effective corrosion inhibitors for Carbon Steel in 60 ppm Cl⁻. Water may be used as a good coolant in cooling water system. If the cooling water is ultra pure, then no problem due to corrosion. If it may contains impurities like dissolved gases, acids, hardness producing salts which causes corrosion to metals. Many Phosphonic acids have been used as a corrosion inhibitors such as ATMP [1,2], HEDP [3], DTPMPA[4,5]. DTPMP along with Zn^{2+} [6] used as a effective corrosion inhibitor in cooling water system.

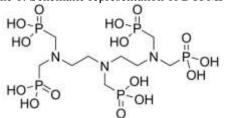
Materials and methods

Preparation of Carbon Steel specimen

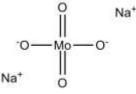
Carbon Steel samples with the composition (C – 0.188 %, S – 0.016 %, Si – 0.346 %, Mn – 1.15%, P – 0.036 %, Cr – 0.557 %, Mo – 0.225 %, Ni – 0.0847 %, Al – 0.0417 %, Cu- 0.0342 %, Ti- 0.0149 %, V –0.0313 %, Pb- 0.0006 % and rest Iron 97.27%) were used for weight-loss study and electrochemical measurements, specimen of the size 1.0 cm x 0.2 cm x 4.0 cm were cut, polished to mirror finish by table grinding wheels, degreased with Trichloroethylene. The environment chosen for the study is 60 ppm Cl⁻.

PREPARATION OF SOLUTIONS: Sodium salt of Phosphonic acid (DTPMP)

0.5 g of DTPMP was dissolved in water by using triple distilled water and made up to 100 mL in a standard measuring flask. 1 mL of this solution was diluted to 100 mL to get 50 ppm of DTPMP Scheme 1: Schematic representation of DTPMP



Scheme 2: Schematic representation of SM



Sodium Molybdate (SM) Solution

0.5 g of SM was dissolved in triple distilled water and made it up to 100 mL in a standard measuring flask. 1 mL of this solution was diluted to 100 mL to get 50 ppm of Sodium Molybdate.

Zinc Sulphate solution

Exactly 0.44 g of Zinc sulphate was dissolved in triple-distilled water and makes it up to 1 liter. A hundred – fold dilution yields exactly 10 ppm of Zn^{2+} ion concentration.

WEIGHT – LOSS MEASUREMENT

Carbon Steel specimen in Triplicate were immersed in 60 ppm Cl⁻ with and without inhibitor. After the immersion period is over specimens were taken out, rinsed in running tap water and kept in a desiccators. The corrosion products were cleaned with Clark's solution [7]. Then Weight – loss determined in order to calculate the Inhibition Efficiency and Corrosion Rate (CR) using the following formulae.

$$IE = ---- x 100$$
$$W_{o}$$

Where,

 W_o = Weight – loss in absence of an inhibitor, W_i = Weight – loss in presence of an inhibitor.

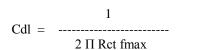
$$CR = \frac{534 \text{ X Loss in Weight (mg)}}{D (g/cm^3) \text{ X A (in}^2) \text{ X T (Hrs)}}$$

D – Density of the metal specimen (g/cm^3) , A – Area of the specimen in in², T – Immersion time in Hours **SURFACE EXAMINATION STUDIES**

The Carbon steel specimens were immersed in blank as well as inhibitor solutions, for a period of 3 days. After the immersion period is over, the specimens were taken out and dried. The nature of the thin film formed on the surface of the metal specimens was analyzed by various surface analysis techniques.

ELECTROCHEMICAL STUDIES

The electrochemical measurements presented in this study were performed using the Electrochemical Workstation (Model No. CHI760, CH Instruments, USA). Prior to the electrochemical measurements, the metal specimens were prepared according to the above described procedure. The real part (Z') and the imaginary part (Z'') of the cell impedance were measured. The Charge transfer resistance (Rct) and Double layer Capacitance (Cdl) value were measured using the following relation.



SURFACE EXAMINATION STUDIES FT-IR spectra

Shimadzu IR affinity – 1 KBr dei set method spectrophotometer the film formed on the Carbon steel specimen were taken out, dried and the film was carefully removed, mixed thoroughly with KBr and made in to pellets and the FT-IR spectra were recorded.

Scanning Electron Microscope (SEM)

Surface analysis was carried out using Scanning Electron Microscope (SEM). The Carbon steel specimens were immersed in 60 ppm Cl⁻ solution without and with inhibitor for about 1 day. After one day, immersed specimens were taken out from the test solution, cleaned with double distilled water and dried at room temperature. A SEM [8,9] experiment was performed by using a model JSM 6390 Scanning Electron Microscope.

AFM Analysis

The Carbon steel specimens immersed in various test solutions for 1 day were taken out, rinsed with double distilled water, dried and subjected to the surface examination. The surface morphology AFM [10] measurement of Carbon Steel surface was analyzed by XIE-Instrument atomic force microscopy.

Results and discussion

Weight-loss method

The inhibition efficiency (IE) of Sodium Molybdate (SM) in controlling corrosion of carbon steel immersed in 60 ppm Cl⁻ for a period of 3 days in the absence and the presence of Zn^{2+} is also given in Table.1. SM alone shows some IE, Whereas Zn²⁺ alone has some IE. When SM is combined with Zn²⁺ ions, it is found that the IE increases. 10 ppm SM has only 26 % IE and 10 ppm $Zn^{2\scriptscriptstyle +}$ has only 24 % . But their combination shows 30 % IE. This suggests a synergistic effect between the binary inhibitor formulation SM and Zn²⁺, SM is able to transport Zn^{2+} towards the metal surface. When 50 ppm of DTPMP is added to the inhibitor formulation is increases the IE progressively upto a certain limit. After that the IE decreases, this is because of the continuous attack of Chloride ions from the solution. The ternary inhibitor system shows the maximum IE of 90% which is shown in Table.1

Table. 1 – The Corrosion Rate and Inhibition EfficiencyofCarbon Steel immersed in Neutral aqueousEnvironment

SMB	Zn ²⁺	DTPMP	Corrosion	IE		
ppm	ppm	ppm	Rate (mpy)	%		
10	0	0	1.29	26		
0	10	0	1.34	24		
0	0	50	1.36	22		
10	10	0	1.22	30		
0	10	50	1.03	41		
10	10	10	0.89	49		
10	10	25	0.58	67		
10	10	50	0.16	90		

10	10	75	0.33	82
10	10	100	0.40	77

Synergism Parameter

The values of synergism parameters are shown in Table 2. The values of SI are greater than one, suggesting a Synergistic Effect. SI approaches 1 when no interaction exists between the inhibitor compounds. When SI > 1, this points to the synergistic effect. In the case of SI < 1, the negative interaction of inhibitors prevails (i.e. Increase in corrosion rate taking place), which is otherwise called as Antogonistic Effect.

 Table 2. Synergism Parameters of Carbon Steel immersed
 in 60 ppm Cl in presence and absence of inhibitors

		SMB-Zn ²⁺ -	
SM	DTPMP (I_1)	DTPMP	SI
$+Zn^{2+}(I_2)$	IE %	(I'_{1+2})	
IE %		IE %	
30	15	49	8.45
30	25	67	10.54
30	10	90	2.93
30	22	82	7.51
30	27	77	9.92

Analysis of Electrochemical Impedance Spectra (EIS)

 Table - 3 EIS parameters of Carbon steel immersed in 60

 ppm Cl' Environment

ppm Ci Environmeni							
S.	Cl	DT	S	Zn ²	Rt	C _{dl}	IE
Ν	pp	PM	Μ	+	Ω	μF / cm ²	%
0	m	Р	pp	pp	cm ²	cm^2	
		pp	m	m			
		m					
1	60	0	0	0	215	6.22 x 10 ⁻⁶	
2	60	50	10	10	3035	3.19 x 10 ⁻⁸	93

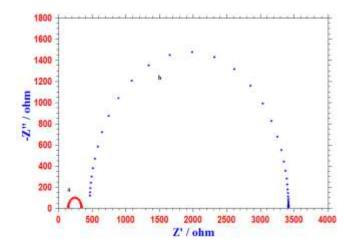


Fig.1. EIS Curves of Carbon Steel immersed in various

- test solutions
- a) 60 ppm Cl⁻
- b) 60 ppm Cl⁻ + 50 ppm DTPMP + 10 ppm SM + 10 ppm Zn²⁺

The Nyquist representations of the impedance behaviour of carbon steel in 60 ppm Cl⁻ with and without inhibitors are given in Table 3. The existence of single semi circle showed the single charge transfer process during dissolution, which is unaffected by the presence of inhibitor. Here, for uninhibited solution the charge transfer resistance is 215 ohm cm², for inhibited solution containing 50 ppm DTPMP, 10 ppm SM and 10 ppm Zn²⁺ the charge transfer resistance 3035 ohm cm². At the same time the double layer capacitance (C_{dl}) value getting decreases from $6.22 \times 10^{-6} \mu F / cm^2$ to 3.19×10^{-8} μF / cm². It is clear that the addition of inhibitor increases the value of charge transfer resistance (R_{ct}) and decreases the value of C_{dl}. The decreases in C_{dl} attributed to increases in thickness of electronic double layer [11,12]. The percentage of efficiency of the inhibitor can be calculated by using following relation.

 $R^{\prime}_{\ ct}$ – Charge transfer resistance for inhibited solution

 R_{ct} - Charge transfer resistance for uninhibited solution

By using the above relation the percentage efficiency of the inhibitor was calculated. This inhibitor formulation gives 93 % inhibition efficiency. Thus the EIS spectral data reveal that a protective film is formed on the metal surface.

Analysis of Atomic Force Microscopy (AFM)

Atomic force microscopy is the powerful technique to collect the roughness statistics from the variety of surfaces. All AFM images were taken using XEI instruments 5 x 5 micrometer and 10 x 10 micrometer areas with the scan rate of 0.45 Hz.


The 2 – Dimensional and 3 – Dimensional AFM morphologies are taken for polished Carbon Steel, metal immersed in the corrosive environment and Inhibitor system which is shown in Fig. 2 a,b,c and Fig. 2 d,e,f respectively.

AFM analysis performed to get the values of Ra (Average Roughness), R_{RMS} (Root Meen Square Roughness) and P-V height (Peak to Valley) height. The slight roughness observed on the polised Carbon steel surface due to atmospheric Corrosion. The Ra, R RMS and P-V height values are given 19.19 nm, 24.81 nm and 166.80 nm respectively. The Ra, R RMS and P-V height values for the Carbon steel

immersed in 60 ppm Cl⁻ are given 144.04 nm, 182.38 nm and 742.21 nm. These values suggests that the Average roughness, Root Mean Square Roughness and Peak to Valley heights are increases due to the Corrosion of Carbon Steel in 60 ppm Cl⁻. This indicates the surface becomes more rough when compared to the polished Carbon steel due to the attack of Chloride ions from the solution. The presence of 50 ppm DTPMP, 10 ppm SM and 10 ppm Zn^{2+} reduces the Ra value from 144.04 nm to 58.79 nm. R_{RMS} value significantly reduces from 182.38 nm to 86.41 nm and P-V values are also reduces from 742.21 nm to 440.87 nm. These parameters confirmed that the surface appear smoother. The smoothness of the surface is due to the formation of protective film of Fe²⁺ - DTPMP and Zn(OH)₂ Complex.

Table.3.AFM datas for Carbon Steel surface immersed in
different Environments

aijjereni Environmenis						
Samples	Avg. Roughn ess Ra (nm)	Root Mean Square Roughness R _{RMS} (nm)	Maximu m Peak to Valley height P- V (nm)			
Polished Carbon Steel (Control)	19.19	24.81	166.80			
Carbon Steel immersed in 60 ppm Cl ⁻ (Blank)	144.04	182.38	742.21			
Carbon Steel immersed in 50 ppm DTPMP + 10 ppm SM + 10 ppm Zn ²⁺ (Inhibitor)	58.79	86.41	440.87			




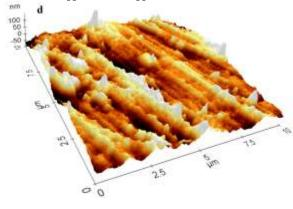
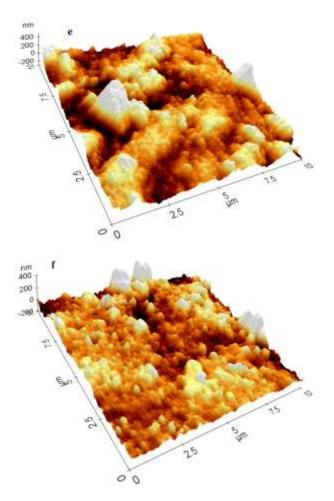
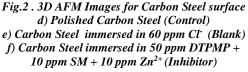


Fig.2. 2D AFM Images for Carbon Steel Surface a) Polished Carbon Steel (Control) b) Carbon Steel immersed in 60 ppm Cl⁻ (Blank) c) Carbon Steel immersed in 50 ppm DTPMP + 10 ppm SM + 10 ppm Zn^{2+} (Inhibitor)



[373]





Conclusion

- 1. The DTPMP used as a good Corrosion inhibitor for Carbon Steel in neutral aqueous environment by weight loss method.
- The combination of 50 ppm DTPMP + 10 ppm SM + 10 ppm Zn²⁺ gives the maximum IE of 90%. This indicates that the synergistic effect is offered between the inhibitors.
- 3. The EIS spectra indicates that the protective film is formed on the surfac.
- 4. The AFM morphologies confirm the surface becomes smooth. This also confirms the formation of protectivel film on Carbon Steel.

References

[1] N. Muthumani, S. Rajendran, J. Lydia Christy and R. Nagalakshmi, "Corrosion

ISSN: 2277-9655 Scientific Journal Impact Factor: 3.449 (ISRA), Impact Factor: 2.114

Inhibition by Amino Trimethylene Phosphonic acid (ATMP) - Zn²⁺ System for Carbon Steel in Ground Water", in Portugaliae Electrochimica Acta, Vol. 30, No.5, 2012.

- [2] S.Agnesia Kanimozhi and S.Rajendran, "Corrosion inhibition by sodium tungsate-Zn²⁺- ATMP system" in The Arabian Journal for Science and Engineering, Vol. 34, No. 2C, 2009.
- [3] K.Sreevalsan, V.Anithakumary and I.G.Shibi, "The role of 1-hydroxyethane -1, 1-diphosphonic acid on corrosion inhibition performance of calcium gluconate in mild steel" in Oriental Journal of Chemistry, Vol.24, No.2, 2008.
- [4] A.Nithya and S.Rajendran, "Corrosion Inhibition of Aluminium by Diethylene Triamine Pentamethylene Phosphonic Acid", in Indian journal of applied Research, Vol.3, No.10, 2013.
- [5] Shanmugam Rajendran, C.Thangavelu and G.Annamalai, "Inhibition of corrosion of aluminium in alkaline medium by succinic acid in conjunction with zinc sulphate and diethylene triamine penta (Methylene phosphonic acid)" in Journal of Chemical and Pharmaceutical Research, vol. 4, No. 11, 2012.
- [6] P.Manjula, "Corrosion inhibition by Sodium Gluconate – Zn²⁺- DTPMP System" in E-Journal of Chemistry, Vol.6, No. 3, 2009.
- [7] G. Wranglen, "Introduction to Corrosion and Protection of Metals" London, U.K: Chapman and Hall, 1985.
- [8] M.A. Nigahed, M. Abd-El-Raouf, A.M. Al-Sabagh and H.M. Abd-El-bary, Electrochimica Acta, 50 (2005) 4683.
- [9] S.Tamil selvi, V.Raman and N.Rajendran, "Corrosion inhibition of mild steel by benzotriazole derivatives in acidic medium" in Journal of Applied Electrochemistry, Vol.33, No.12, 2003.
- [10] K.D. Demadis and Christos Mantzaridis "Crystal Structure and Anticorrosion Effects of Zinc Hexamethylenediaminetetrakis(methyleneph osphonate) on Carbon Steels" in Inorganic Chemistry, Communication, Vol. 44, (2005).
- [11] S.Rajendran, K.Anuradha, K.Kavipriya,
 [A.Krishnaveni, and Angelin Thangakani, "Inhibition of corrosion of carbon steel in sea water by sodium molybdate - Zn²⁺

system" in European chemical bulletin, Vol. 1, No. 12, 2012.

- [12] S. Zhang, Z. Tao, W.Li and B. Hou,"The effect of some triazole derivatives as inhibitors for the corrosion of mild steel in 1 M hydrochloric acid" in Applied Surface Science, Vol.15, 2009.
- [13] S.Gowri, J.Sathyabama, S.Agila devi and S.Rajendran, Corrosion Inhibition of Carbon Steel in Sea Water by Glutamic Acid - Zn²⁺ System", in Chem. Sci. Trans, Vol. 2, No.1, 2013.
- [14] B.S.Prathibha, P.Koteeswaran and Bheema Raju, "Study on the inhibition of Mild Steel Corrosion by Cationic Surfactant in HCl Medium" in Journal of Applied Chemistry, Vol.2, No.1, 2012.